

ESF / ESF Reporting / HEER - 072066681 - Year Four - Page 19 - Review

HEERRecipient Reporting Data Collection - Year Four

Last Modified: Peckham, Kelly - 6/25/2024, 10:44:39 AM



In Progress

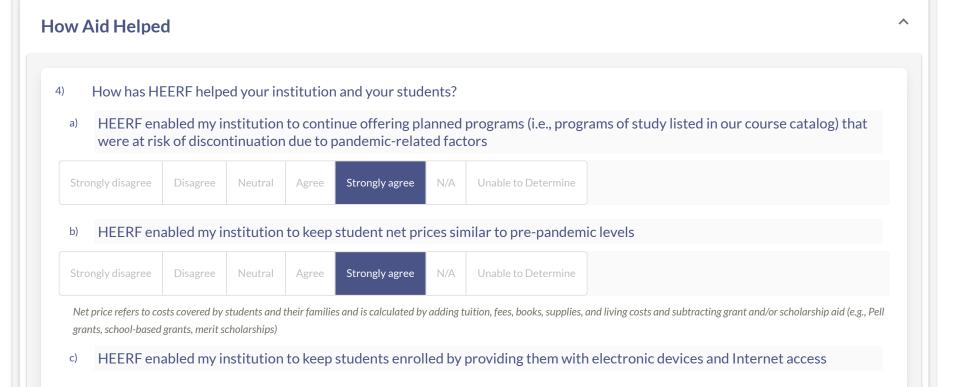
	Identify the applicable IPEDS unitid(s) for this annual report: Unitid 150987
d)	For this annual report, please report on these HEERF grant PR/Award Numbers: PR/Award Number (Program) / Award Amount P425E201139 (Student Aid) / \$111,129,302 PR/Award Number (Program) / Award Amount P425F200407 (Institutional Portion) / \$160,152,669 PR/Award Number (Program) / Award Amount P425M200545 (Strengthening Institutions Program) / \$11,858,274
2)	Did you expend all of your HEERF I, II, & III funds available prior to the end of the reporting period, making this your final annual report?
	If your institution did not expend all available HEERF grant funds by the end of the reporting period, and will not have any HEERF expenditures to report after the current reporting period (including, for example, because funds have expired), please respond "YES" indicating that this will be your final annual report.
Wel	
We 3)	(including, for example, because funds have expired), please respond "YES" indicating that this will be your final annual report.

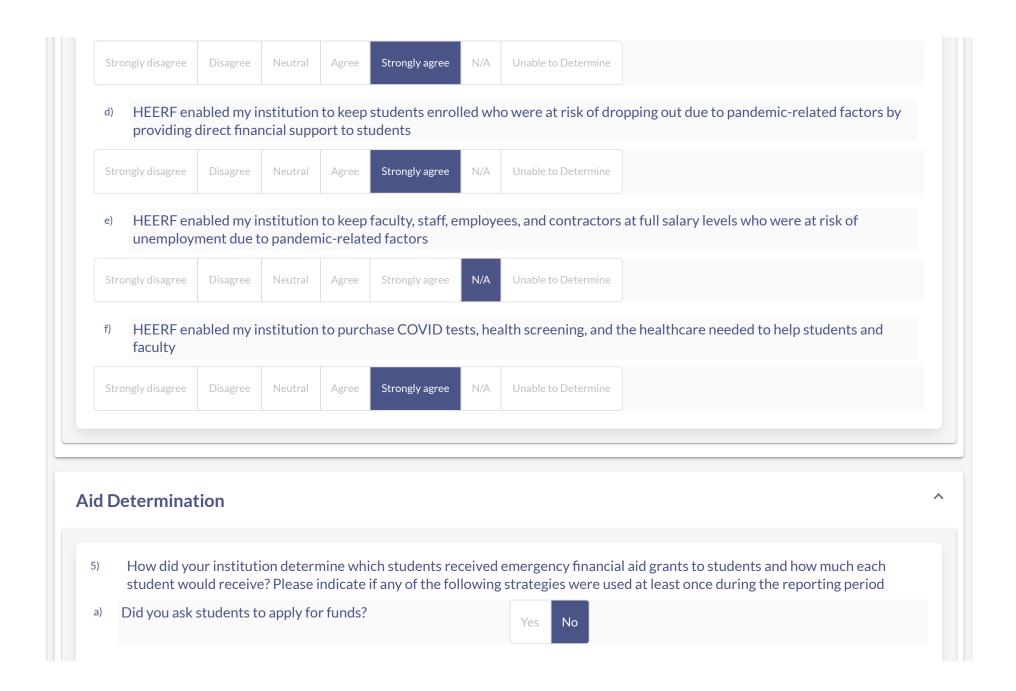
b) Student and Institutional Portion Reporting: Provide all active website URLs posted by your campus, or by the institution on behalf of your campus(es), as required by the public posting requirement from the May 13, 2021 notice in the Federal Register² for the student and institutional portion including any active URLs that provide archived information.³

Student and Institutional Portion URL https://www.ivytech.edu/about-ivy-tech/college-operations/financial-information/heerf-reporting/

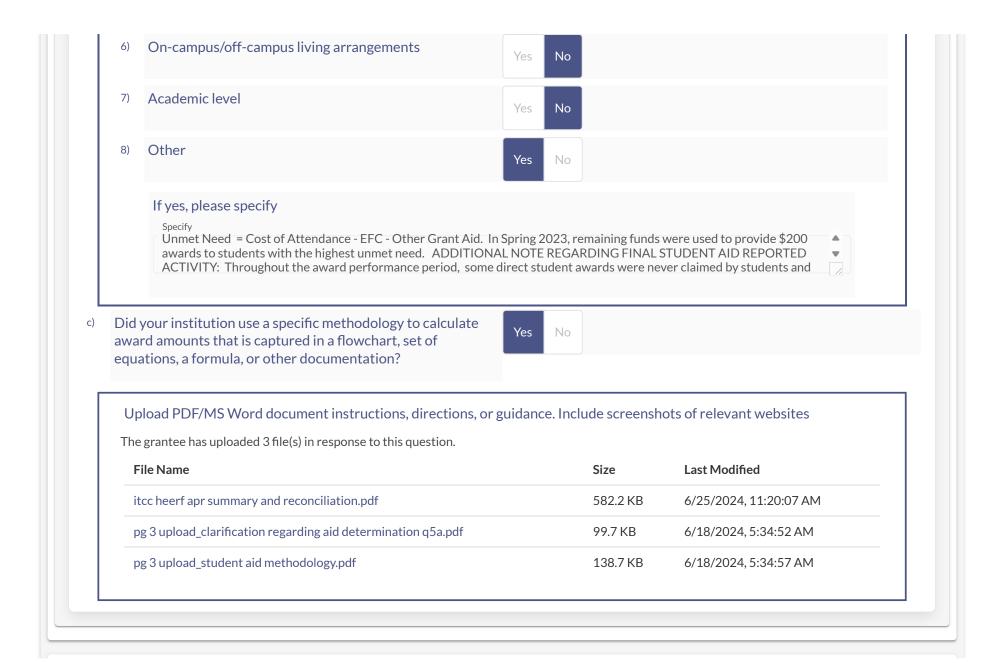
²See https://www.federalregister.gov/d/2021-10196

³Include active landing/portal page(s) for quarterly reporting webpage(s). In addition, report any active quarterly reporting webpage(s) not referenced or linked from landing or portal pages including those that were published prior to quarterly reporting guidance (https://www2.ed.gov/about/offices/list/ope/heerfquarterlyreport2022.pdf)





Did you use any institutional administrative data (pre-existing Yes No data that did not come from a HEERF-specific application form) in determining the amount of funds awarded to students? Which of these student factors did you prioritize in the grant determination process? Enrollment intensity (i.e., full-time/part-time status, Yes No number of credits the student is taking, etc.) Location (i.e., branch campus) No Yes Pell Grant eligibility No Yes FAFSA data elements Yes No Which FAFSA data elements did you use? **FAFSA Family Income** No Yes **Estimated Family Contribution** Yes No Independent/Dependent status Yes No On-campus/distance education status Yes No





7) Did your institution provide any instructions, directions, or guidance to students (e.g., FAQs) about the emergency financial aid grants upon disbursement?



Upload PDF/MS Word document instructions, directions, or guidance. Include screenshots of relevant websites

The grantee has uploaded 1 file(s) in response to this question.

File Name	Size	Last Modified
pg 5 upload_heerf ii and iii student disbursement email example.pdf	315.4 KB	6/18/2024, 5:49:53 AM

Emergency Grants - Counts, Student, and Institution Funds

^

What percentage of students received emergency grants and how much did students receive in emergency grants by fund type and student type?

Note: Institutions must provide complete answers to each question.

a) Complete the following table:

When IPEDS definitions apply (categories labeled with "(IPEDS categories)" in the form), use the same category for each student that is used to report to IPEDS. For the second and third annual HEERF reports (reporting on calendar years 2021 and 2022 in early 2022 and early 2023 respectively), if a student is not reported to IPEDS, for example because they are not enrolled for credit in courses that could lead to an award, then report that student under "Students not categorized in IPEDS." In the fourth, and fifth annual HEERF reports "Students not categorized in IPEDS" will no longer be an option in the form and institutions will need to track all of their students (regardless of if they would be included in IPEDS enrollment counts) and categorize them using the IPEDS classification methodology

Emergency Financial Aid Grants Awarded to Students: Report only disbursements related to Emergency Financial Aid Grants including using those grants to satisfy outstanding accounts. Any disbursements unrelated to Emergency Financial Aid Grants should not be included in the reported expenditures

	Undergraduate ₆ full-time ₈ Pell grant recipients ₉	Undergraduate ₆ full-time ₈ Non- Pell grant recipients ₁₀	Undergraduate ₆ part-time Pell grant recipients	Undergraduate ₆ part-time Non- Pell grant recipients	Graduate full-time recipients	Graduate part-time recipients	Other ₇	Total
Number of Students How many students were enrolled? (unduplicated count for the reporting period)	Number 13,307	Number 12,570	Number 19,142	Number 61,005	Number O	Number O	Number 15,392	Total 121,416
Number of HEERF Student Recipients - Emergency Grants to Students (unduplicated) How many students received HEERF emergency financial aid grants? (unduplicated across all HEERF sections)	Number	Number	Number	Number	Number	Number	Number	Total
	250	387	184	560	O	O	O	1,381
HEERF (a)(1) Student Aid Portion Amount Disbursed What was the amount	Amount	Amount	Amount	Amount	Amount	Amount	Amount	Total
	\$ 50,000.00	\$77,400.00	\$ 36,800.00	\$ 112,000.00	\$ 0.00	\$ 0.00	\$0.00	\$276,200

	Undergraduate ₆ full-time ₈ Pell grant recipients ₉	Undergraduate ₆ full-time ₈ Non- Pell grant recipients ₁₀	Undergraduate ₆ part-time Pell grant recipients	Undergraduate ₆ part-time Non- Pell grant recipients	Graduate full-time recipients	Graduate part-time recipients	Other ₇	Total
disbursed directly to students as Emergency Financial Aid Grants?								
HEERF (a)(1) Student Aid Portion Amount Disbursed What was the amount of Emergency Financial Aid Grants applied to satisfy student's outstanding account balance upon receiving affirmative written consent from students to do so? If funds were not used for this purpose, report \$0. Include only	Amount \$ 0.00	Amount \$ 0.00	Amount \$ 0.00	Amount \$ 0.00	Amount \$ 0.00	Amount \$ 0.00	Amount \$ 0.00	Total \$0.00

	Undergraduate ₆ full-time ₈ Pell grant recipients ₉	Undergraduate ₆ full-time ₈ Non- Pell grant recipients ₁₀	Undergraduate ₆ part-time Pell grant recipients	Undergraduate ₆ part-time Non- Pell grant recipients	Graduate full-time recipients	Graduate part-time recipients	Other ₇	Total
amounts that benefited students who directly received Emergency Financial Aid Grants.								
HEERF (a)(1) Institutional Portion Amount Disbursed What was the amount disbursed directly to students as Emergency Financial Aid Grants?	Amount \$ 0.00	Amount \$ 0.00	Amount \$0.00	Amount \$ 0.00	Amount \$ 0.00	Amount \$ 0.00	Amount \$0.00	Total \$0.00
HEERF (a)(1) Institutional Portion Amount Disbursed What was the amount of Emergency Financial Aid Grants applied to	Amount \$ 0.00	Amount \$ 0.00	Amount \$0.00	Amount \$ 0.00	Amount \$ 0.00	Amount \$ 0.00	Amount \$0.00	Total \$0.00

	Undergraduate ₆ full-time ₈ Pell grant recipients ₉	Undergraduate ₆ full-time ₈ Non- Pell grant recipients ₁₀	Undergraduate ₆ part-time Pell grant recipients	Undergraduate ₆ part-time Non- Pell grant recipients	Graduate full-time recipients	Graduate part-time recipients	Other ₇	Total
satisfy student's outstanding account balances upon receiving affirmative written consent from students to do so? If funds were not used for this purpose, report \$0. Include only amounts that benefited students who directly received Emergency Financial Aid Grants. If funds were used to discharge account balances as lost revenue using institutional funds without affirmative written consent, do not report here, report in 9b as unpaid student								

	Undergraduate ₆ full-time ₈ Pell grant recipients ₉	Undergraduate ₆ full-time ₈ Non- Pell grant recipients ₁₀	Undergraduate ₆ part-time Pell grant recipients	Undergraduate ₆ part-time Non- Pell grant recipients	Graduate full-time recipients	Graduate part-time recipients	Other ₇	Total
accounts receivable or other student account debts.								

⁶For students in both undergraduate and graduate categories, classify as a graduate student.

Emergency Grants - (a)(2), (a)(3), and (a)(4) Funds

What percentage of students received emergency grants and how much did students receive in emergency grants by fund type and student type?

Note: Institutions must provide complete answers to each question.

a) Complete the following table:

When IPEDS definitions apply (categories labeled with "(IPEDS categories)" in the form), use the same category for each student that is used to report to IPEDS. For the second and third annual HEERF reports (reporting on calendar years 2021 and 2022 in early 2022 and early 2023 respectively), if a student is not reported to IPEDS, for example because they are not enrolled for credit in courses that could lead to an award, then report that student under "Students not categorized in IPEDS." In the fourth, and fifth annual HEERF reports "Students not categorized in IPEDS" will no longer be an option in the form and institutions will need to track all of their students (regardless of if they would be included in IPEDS enrollment counts) and categorize them using the IPEDS classification methodology

⁷Students that are not considered undergraduate or graduate students, for example, non-credit students.

⁸For students who had multiple enrollment intensities, classify as full-time.

⁹Designate the student as a Pell grant recipient if the student was a Pell grant recipient at any time within the applicable reporting period.

¹⁰Includes non-FAFSA filers.

Emergency Financial Aid Grants Awarded to Students: Report only disbursements related to Emergency Financial Aid Grants including using those grants to satisfy outstanding accounts. Any disbursements unrelated to Emergency Financial Aid Grants should not be included in the reported expenditures

ехрепанасэ								
	Undergraduate ₆ full-time ₈ Pell grant recipients ₉	Undergraduate ₆ full-time ₈ Non- Pell grant recipients ₁₀	Undergraduate ₆ part-time Pell grant recipients	Undergraduate ₆ part-time Non- Pell grant recipients	Graduate full-time recipients	Graduate part-time recipients	Other ₇	Total
HEERF (a)(2) Amount Disbursed (HBCUs, TCCUs, MSIs, and SIP) What was the amount disbursed directly to students as Emergency Financial Aid Grants? If funds were not used for this purpose, report \$0.	Amount \$ 0.00	Amount \$ 0.00	Amount \$ 0.00	Amount \$ 0.00	Amount \$ 0.00	Amount \$ 0.00	Amount \$ 0.00	Total \$0.00
HEERF (a)(2) Amount Disbursed (HBCUs, TCCUs, MSIs, and SIP) What was the amount of Emergency Financial Aid Grants applied to satisfy student's outstanding account balances upon		Amount \$0.00	Amount \$0.00	Amount \$0.00	Amount \$ 0.00	Amount \$0.00	Amount \$ 0.00	Total \$0.00

	Undergraduate ₆ full-time ₈ Pell grant recipients ₉	Undergraduate ₆ full-time ₈ Non- Pell grant recipients ₁₀	Undergraduate ₆ part-time Pell grant recipients	Undergraduate ₆ part-time Non- Pell grant recipients	Graduate full-time recipients	Graduate part-time recipients	Other ₇	Total
receiving								
affirmative written								
consent from								
students to do so? If								
funds were not used								
for this purpose,								
report \$0. Include								
only amounts that								
benefited students								
who directly								
received Emergency								
Financial Aid								
Grants.								
If funds were used to								
discharge account balances								
as lost revenue using								
institutional funds without								
affirmative written consent,								
do not report here, report in								
9b as unpaid student								
accounts receivable or other student account debts.								
Student account debts.								

⁶For students in both undergraduate and graduate categories, classify as a graduate student.

⁷Students that are not considered undergraduate or graduate students, for example, non-credit students.

 $^{^{8}}$ For students who had multiple enrollment intensities, classify as full-time.

Emergency Grants - Min/Max, Calculated Totals, and Averages

^

What percentage of students received emergency grants and how much did students receive in emergency grants by fund type and student type?

Note: Institutions must provide complete answers to each question.

a) Complete the following table:

When IPEDS definitions apply (categories labeled with "(IPEDS categories)" in the form), use the same category for each student that is used to report to IPEDS. For the second and third annual HEERF reports (reporting on calendar years 2021 and 2022 in early 2022 and early 2023 respectively), if a student is not reported to IPEDS, for example because they are not enrolled for credit in courses that could lead to an award, then report that student under "Students not categorized in IPEDS." In the third, fourth, and fifth annual HEERF reports "Students not categorized in IPEDS" will no longer be an option in the form and institutions will need to track all of their students (regardless of if they would be included in IPEDS enrollment counts) and categorize them using the IPEDS classification methodology

Emergency Financial Aid Grants Awarded to Students: Report only disbursements related to Emergency Financial Aid Grants including using those grants to satisfy outstanding accounts. Any disbursements unrelated to Emergency Financial Aid Grants should not be included in the reported expenditures

	Undergraduate ₆ full-time ₈ Pell grant recipients ₉	Undergraduate ₆ full-time ₈ Non- Pell grant recipients ₁₀	Undergraduate ₆ part-time Pell grant recipients	Undergraduate ₆ part-time Non- Pell grant recipients	Graduate full-time recipients	Graduate part-time recipients	Other ₇	Total
Minimum and maximum award Minimum (non- zero amount)	Amount \$ 200.00	Amount \$ 200.00	Amount \$ 200.00	Amount \$ 200.00	Amount \$ 0.00	Amount \$ 0.00	Amount \$0.00	Overall Min \$200.00

⁹Designate the student as a Pell grant recipient if the student was a Pell grant recipient at any time within the applicable reporting period.

¹⁰Includes non-FAFSA filers.

¹³Do NOT include funds from the Institutional Resilience and Expanded Postsecondary Opportunity (IREPO) funds as part of this annual performance report.

	Undergraduate ₆ full-time ₈ Pell grant recipients ₉	Undergraduate ₆ full-time ₈ Non- Pell grant recipients ₁₀	Undergraduate ₆ part-time Pell grant recipients	Undergraduate ₆ part-time Non- Pell grant recipients	Graduate full-time recipients	Graduate part-time recipients	Other ₇	Total
combined (combined across HEERF funds) amount awarded to any one student who received any HEERF funds.								
Minimum and maximum award Maximum combined (combined across HEERF funds) amount awarded to any one student who received any HEERF funds.	Amount \$ 200.00	Amount \$ 200.00	Amount \$ 200.00	Amount \$ 200.00	Amount \$0.00	Amount \$ 0.00	Amount \$ 0.00	Overall Ma \$200.00
HEERF Amount of Grants Disbursed What was the amount of grants disbursed to students through all HEERF funds?	Amount \$50,000.00	Amount \$77,400.00	Amount \$36,800.00	Amount \$112,000.00	Amount \$0.00	Amount \$0.00	Amount \$0.00	Total \$276,200.(

	Undergraduate ₆ full-time ₈ Pell grant recipients ₉	Undergraduate ₆ full-time ₈ Non- Pell grant recipients ₁₀	Undergraduate ₆ part-time Pell grant recipients	Undergraduate ₆ part-time Non- Pell grant recipients	Graduate full-time recipients	Graduate part-time recipients	Other ₇	Total
Average HEERF Amount Awarded Among students who received HEERF emergency financial aid grants, what was	Amount \$200.00	Amount \$200.00	Amount \$200.00	Amount \$200.00	Amount	Amount	Д тент	Total \$200.00
the average award amount per student?								

⁶For students in both undergraduate and graduate categories, classify as a graduate student.

Emergency Grants - Title IV

What percentage of students received emergency grants and how much did students receive in emergency grants by fund type and student type?

⁷Students that are not considered undergraduate or graduate students, for example, non-credit students.

⁸For students who had multiple enrollment intensities, classify as full-time.

⁹Designate the student as a Pell grant recipient if the student was a Pell grant recipient at any time within the applicable reporting period.

¹⁰Includes non-FAFSA filers.

Nate: Institutions must provide complete answers to each question

Among the students enrolled in your institution, how many were NOT Title IV eligible throughout their enrollment during the reporting period?

Enrolled Students Not Eligible

66,983

Based on the Department's Final Regulations issued on May 14, 2021 (86 FR 26608, available at https://www.federalregister.gov/d/2021-10190), students are not required to be eligible for Title IV student financial aid in order to receive HEERF emergency financial aid grants. Title IV eligibility for this question is based on the number of students for whom the institution has received an Institutional Student Information Record (ISIR) plus the number of students who completed any alternative form developed by the institution. In reporting these data, students should be classified as Title IV eligible if they were determined to be Title IV eligible at any point during the reporting period.

i) The percentage of students enrolled in your institution who were NOT Title IV eligible throughout their enrollment during the reporting period is

Percentage of Enrolled Students Not Eligible

Percentage of Enrolled Students Not Eligibl 55.17%

- c) Among students who received emergency financial aid grants, how many were NOT Title IV eligible throughout their enrollment during the reporting period?

 Students Not Eligible Who Received Grants
 - The percentage of students who received emergency financial aid grants who were not Title IV eligible throughout their enrollment during the reporting period is

 Percentage of Students Not Eligible Who Received Grants
 0.00%

Emergency Grants - Race/Ethnicity

1

What percentage of students received emergency grants and how much did students receive in emergency grants by fund type and student type?

Note: Institutions must provide complete answers to each question.

d) What number of students were enrolled, what number received emergency grants, and how much grant aid did the students receive by IPEDS race/ethnicity categories?

Race/Ethnicity (IPEDS categories)	Enrolled student count (unduplicated)	Number of students who received at least one Emergency Financial Aid Grant (unduplicated)	What was the total amount of Emergency Financial Aid Grants disbursed to students through all HEERF funds?	Average HEERF Amount Awarded
American Indian or Alaska Native	Count 636	Number 3	Amount \$ 600.00	Amount \$200.00
Asian	Count 3,224	Number 34	Amount \$ 6,800.00	Amount \$200.00
Black or African American	Count 15,069	Number 368	Amount \$73,600.00	Amount \$200.00
Hispanic/Latino	Count 3,957	Number 56	Amount \$ 11,200.00	Amount \$200.00
Native Hawaiian or Other Pacific Islander	Count 225	Number 2	Amount \$ 400.00	Amount \$200.00
White	Count 75,260	Number 826	Amount \$ 165,200.00	Amount \$200.00

Two or more races	Count 4,642	Number 64	Amount \$ 12,800.00	Amount \$200.00
Race/ethnicity unknown	Count 18,403	Number 28	Amount \$ 5,600.00	Amount \$200.00
Nonresident alien	Count 0	Number O	Amount \$0.00	Amount
Students not categorized in IPEDS	Count 0	Number 0	Amount \$ 0.00	Amaunt

Emergency Grants - Gender and Age

^

What percentage of students received emergency grants and how much did students receive in emergency grants by fund type and student type?

Note: Institutions must provide complete answers to each question.

Gender/Age (IPEDS categories)	Enrolled student count (unduplicated)	Number of students who received at least one Emergency Financial Aid Grant (unduplicated)	What was the total amount of grants disbursed to students through all HEERF funds?	Average HEERF Amount Awarded
Men	Count 54,716	Number 343	Amount \$ 68,600.00	Amount \$200.00
Women	Count 66,700	Number 1,038	Amount \$ 207,600.00	Amount \$200.00
Students not categorized in IPEDS	Count 0	Number O	Amount \$ 0.00	Amount
f) What number of students were receive by IPEDS age categorie Institutions should follow IPEDS Fall enrollme example, institutions operating on a tradition or October 15. Institutions operating on a castudents enrolled any time during the period	s? ent guidelines (https://nces.ed.gov/iped: al academic year calendar (semester, tri lendar that differs by program or that er	s/use-the-data/survey-component imester, quarter, or 4-1-4) report F	ts/8/fall-enrollment) for when to co Fall enrollment as of the institution	apture a student's age. For 's official fall reporting date

Number Count Amount Amount 69,335 337 \$67,400.00 \$200.00 Age not available in Count Number Amount Amount \$200.00 administrative records (e.g., 253 \$600.00 IPEDS, FAFSA, etc.)

Institutional Expenditures

- 9) Institutional expenditures
- a) Provide the total amount of HEERF funds expended during the reporting period on each of the following categories:

Providing additional Emergency Financial Aid Grants to students.

Amount in (a)(1) institutional dollars
\$0.00

Amount in (a)(2) dollars, if applicable
\$0.00

Explanatory Notes
Institutional Funds were not expended on Financial Aid Grants to students during this reporting period.

Using Emergency Financial Aid Grants to cover student outstanding account balances for costs such as debt forgiveness, room, board, tuition, or fees.

Amount in (a)(1) institutional dollars

Amount in (a)(2) dollars, if applicable

\$0.00

Amount in (a)(2) dollars, if applicable

\$0.00

null cet cost recover y/racilities	s and administrative costs charged on the gr	rants.
mount in (a)(1) institutional dollars 555,115.57	Amount in (a)(2) dollars, if applicable \$ 0.00	Amount in (a)(3) dollars, if applicable \$ 0.00
Explanatory Notes The College's on-campus's F&A Ra 53% effective 7/1/22 but the Coll	ate of 50% of Salaries and Wages was applied to e lege chose not to implement the increase on this a	ligible expenditures. The College's rate increased t ward.
Covering the cost of providing added cost of technology fees.	additional technology hardware to students	s, such as laptops or tablets, or covering the
amount in (a)(1) institutional dollars 5 0.00	Amount in (a)(2) dollars, if applicable \$ 0.00	Amount in (a)(3) dollars, if applicable \$0.00
70.00		
Explanatory Notes	ended on this category during this reporting period	d.
Explanatory Notes Institutional Funds were not expe		d. culty to transition to an online environment.

Subsidizing off-campus housing costs due to dormitory closures or decisions to limit housing to one student per room; subsidizing housing costs to reduce housing density; paying for hotels or other off-campus housing for students who need to be isolated; paying travel expenses for students who need to leave campus early due to coronavirus infections or campus interruptions.

Amount in (a)(1) institutional dollars \$0.00	Amount in (a)(2) dollars, if applicable \$0.00	Amount in (a)(3) dollars, if applicable \$0.00
Explanatory Notes Not applicable.		<i>h</i>

Subsidizing food service to reduce density in eating facilities, to provide pre-packaged meals, or to add hours to food service operations to accommodate social distancing.

Amount in (a)(1) institutional dollars \$0.00	Amount in (a)(2) dollars, if applicable \$ 0.00	Amount in (a)(3) dollars, if applicable \$0.00
Explanatory Notes Not applicable.		//

Costs related to operating additional class sections to enable social distancing, such as those for hiring more instructors and increasing campus hours of operations.

Amount in (a)(1) institutional dollars \$0.00	Amount in (a)(2) dollars, if applicable \$ 0.00	Amount in (a)(3) dollars, if applicable $\$0.00$
Explanatory Notes Institutional Funds were not expended on the	is category during this reporting period.	
		11-

Construction, Renovation, and Real Property Projects.

The Consolidated Appropriations Act, 2022 (P.L. 117-103), signed into law by President Biden on March 15, 2022, expanded the allowable uses of funds for IHEs that received funds under the HEERF (a)(2) programs (ALN 84.425J; T84.425K; 84.425L; 84.425M). Specifically, IHEs that received HEERF (a)(2) grant funds now may expend them on the acquisition of real property, renovations, or construction related to preventing, preparing for, and responding to the coronavirus. Before commencing any renovations, construction, or real property projects supported by HEERF (a)(2) grant funds, grantees must receive approval for the project from the Department. Include in explanatory notes, title(s) of construction, renovation, and real property projects.

Amount in (a)(2) dollars, if applicable
\$ 0.00

Explanatory Notes
Institutional Funds were not expended on this category during this reporting period.

Purchasing, leasing, or renting additional instructional equipment and supplies (such as laboratory equipment or computers) to reduce the number of students sharing equipment or supplies during a single class period and to provide time for disinfection between uses.

Amount in (a)(1) institutional dollars
\$ 3,407.00

Amount in (a)(2) dollars, if applicable
\$ 0.00

Explanatory Notes

Expenditures including training equipment for the Nursing program.

Purchasing faculty and staff training in online instruction; or paying additional funds to staff who are providing training in addition to their regular job responsibilities.

Amount in (a)(1) institutional dollars

\$ 0.00

Amount in (a)(2) dollars, if applicable

\$ 0.00

Amount in (a)(3) dollars, if applicable

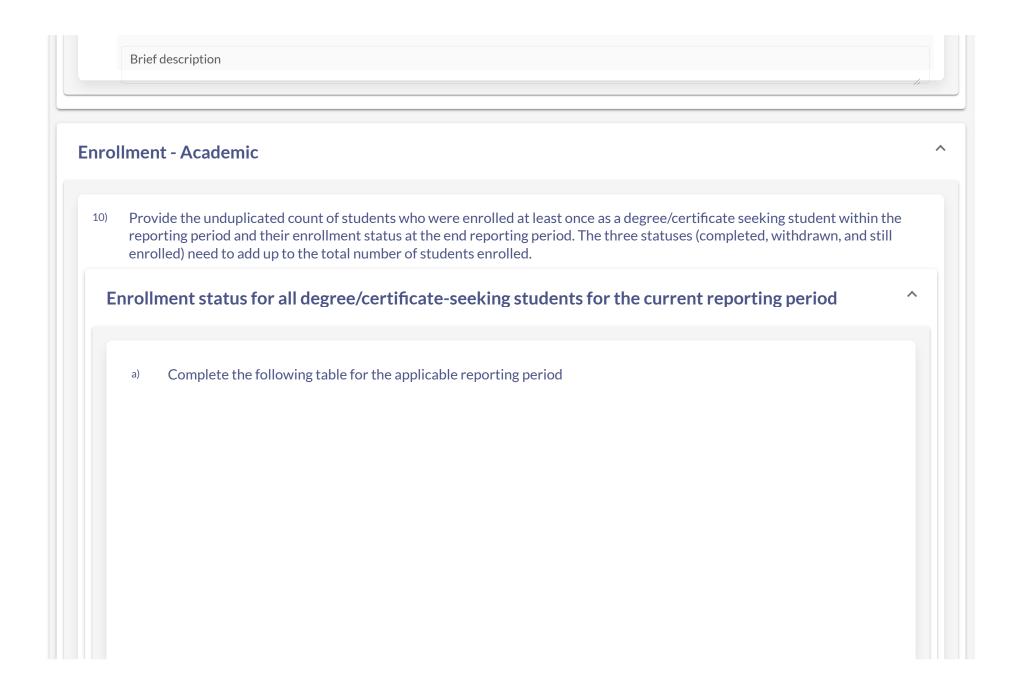
\$ 0.00

Explanatory Notes Institutional Funds were not expende	d on this category during this reporting period.	
	itional equipment or software to enable of stoparking lots or public spaces, etc.	distance learning, or upgrading campus wi-fi
Amount in (a)(1) institutional dollars \$ 9,174,368.58	Amount in (a)(2) dollars, if applicable \$ 29,830.00	Amount in (a)(3) dollars, if applicable \$ 0.00
Explanatory Notes Included software and equipment tha students, and enterprise software.	t supports the College's flexible learning moda	lity (Learn Anywhere), course materials for
	• • •	rus in accordance with public health guidelines. not evidence-based, describe those activities in the explanatory
Amount in (a)(1) institutional dollars \$31,212.94	Amount in (a)(2) dollars, if applicable \$ 0.00	Amount in (a)(3) dollars, if applicable \$ 0.00
Explanatory Notes Included COVID testing, vaccination i	ncentives for staff and students, and support fo	or a Public Safety staff.
	ily member or independent student, or o	ty to receive a financial aid adjustment due to ther circumstances, described in section 479A
Amount in (a)(1) institutional dollars \$0.00	Amount in (a)(2) dollars, if applicable \$ 0.00	Amount in (a)(3) dollars, if applicable \$ 0.00

Explanatory Notes Institutional Funds were not expend	ed on this category during this reporting period	d. //
Replacing lost revenue from all so		what may be appropriately included in an estimate of lost revenue.
Amount in (a)(1) institutional dollars \$ 6,588,599.87	Amount in (a)(2) dollars, if applicable \$ 0.00	Amount in (a)(3) dollars, if applicable \$ 0.00
Explanatory Notes Expenditures resulting from lost rev campuses for them to determine how		s. All lost revenue funds were allocated to College
Other Uses of (a)(1) Institutional Amount in (a)(1) institutional dollars	Portion funds.	
\$ 169,241.97		
	oport; \$4,977.41 for Covid-related coursework mental health training, and \$(11,962.05) in pa	development; \$119,513.09 for mental health ayroll adjustments.
Other uses of (a)(2) or (a)(3) funds	s, if applicable.	
	Amount in (a)(2) dollars, if applicable \$0.00	Amount in (a)(3) dollars, if applicable \$ 0.00
Explanatory Notes Institutional Funds were not expend	ed on this category during this reporting period	d.

Annual Institutional Expenditures for each Program Amount in (a)(1) institutional dollars Amount in (a)(2) dollars, if applicable Amount in (a)(3) dollars, if applicable \$16,021,945.93 \$29,830.00 \$0.00 **Total of Institutional Annual Expenditures** Amount in all institutional dollars \$16,051,775.93 **Lost Revenue** Estimate how much of the lost revenue reported above came from revenue lost from each of the following sources: These categories are the categories described in Question 3 of the HEERF Lost Revenue FAQs (March 19, 2021, available at https://www2.ed.gov/about/offices/list/ope/heerflostrevenuefaqs.pdf). **Academic Resources** Unpaid student Room and board Enrollment declines, Supported research including reduced accounts receivable or **Estimated Amount Estimated Amount** Estimated Amount other student account tuition, fees, and \$0.00 \$ 0.00 \$ 0.00 debts (including tuition, institutional charges fees, and institutional **Estimated Amount** charges) \$6,588,599.87 **Estimated Amount** \$0.00 Summer terms and camps Auxiliary services sources Cancelled ancillary events Disruption of food service

\$ 0.00	Estimated Amount \$ 0.00	Estimated Amount \$ 0.00	Estimated Amount \$.0.00
Dormitory services Estimated Amount \$ 0.00	Childcare services Estimated Amount \$ 0.00	Use of facilities or venues, including external events such as weddings, receptions, or conferences (other than facilities associated with sectarian instruction or religious worship) Estimated Amount \$0.00	Bookstore revenue Estimated Amount \$ 0.00
Parking revenue Estimated Amount \$ 0.00	Lease revenue Estimated Amount \$ 0.00	Royalties Estimated Amount \$ 0.00	Other operating revenue Estimated Amount \$ 0.00
Total (a)(1) lost revenue funds \$6,588,599.87	Total (a)(2) lost revenue funds \$0.00	Total (a)(3) lost revenue funds \$0.00	TOTAL LOST REVENUE HEERF \$6,588,599.87
			Estimated amounts need to sum to amounts reported in 9a
Briefly describe the "other op	erating revenue" reported above:		



	Number of degree/certificate seeking students	Number of degree/certificate seeking students who completed a program at your institution during the reporting period	Number of degree/certificate seeking students who did not complete during the reporting period but were still enrolled at your institution (i.e., last enrollment record at the end of the reporting period is not a withdraw record)	Number of degree/certificate seeking students who did not complete and withdrew from your institution (i.e., no completion record during the reporting period and the last enrollment record at the end of the reporting period is a withdraw record)
Academic level UNDERGRADUATE STUDENTS For students in both undergraduate and graduate categories, classify as a graduate student	Number	Number	Number	Number
	78,489	17,700	44,589	16,200
Academic level GRADUATE STUDENTS For students in both undergraduate and graduate categories, classify as a graduate student	Number	Number	Number	Number
	O	0	0	0
Pell grant status (undergraduates only) PELL GRANT RECIPIENTS Designate the student as a Pell grant recipient if the student was a Pell grant recipient at any time within the applicable reporting period	Number	Number	Number	Number
	32,448	7,141	18,902	6,405

NON-PELL GRANT RECIPIENTS Designate the student as a Pell grant recipient if the student was a Pell grant recipient at any time within the applicable reporting period	Number 46,041	Number 10,559	Number 25,687	Number 9,795
Enrollment intensity PART-TIME For students who had multiple enrollment intensities, classify as full-time	Number 53,388	Number 9,486	Number 30,292	Number 13,610
Enrollment intensity FULL-TIME For students who had multiple enrollment intensities, classify as full-time	Number 25,101	Number 8,214	Number 14,297	Number 2,590

Enrollment - Race

Provide the unduplicated count of students who were enrolled at least once as a degree/certificate seeking student within the reporting period and their enrollment status at the end reporting period. The three statuses (completed, withdrawn, and still enrolled) need to add up to the total number of students enrolled.

Enrollment status for all degree/certificate-seeking students for the current reporting period

a) Complete the following table for the app	licable reporting pe	riod		
	Number of degree/certificate seeking students	Number of degree/certificate seeking students who completed a program at your institution during the reporting period	Number of degree/certificate seeking students who did not complete during the reporting period but were still enrolled at your institution (i.e., last enrollment record at the end of the reporting period is not a withdraw record)	Number of degree/certificate seeking students who did not complete and withdrew from your institution (i.e., no completion record during the reporting period and the last enrollment record at the end of the reporting period is a withdraw record)
Race/ethnicity (IPEDS categories) AMERICAN INDIAN OR ALASKA NATIVE	Number 432	Number 77	Number 262	Number 93
Race/ethnicity (IPEDS categories) ASIAN	Number 1,779	Number 383	Number 1,019	Number 377
Race/ethnicity (IPEDS categories) BLACK OR AFRICAN AMERICAN	Number 12,372	Number 1,941	Number 7,191	Number 3,240

			32
Number 52,469	Number 13,119	Number 29,288	Number 10,062
Number 3,486	Number 690	Number 1,989	Number 807
Number 4,463	Number 717	Number 2,835	Number 911
Number O	Number 0	Number O	Number 0
	52,469 Number 3,486 Number 4,463	52,469 13,119 Number 3,486 Number 690 Number 4,463 Number Number Number Number	52,469 13,119 29,288 Number 3,486 Number 690 Number 1,989 Number 4,463 Number 717 Number 2,835 Number Number Number Number Number

Provide the unduplicated count of students who were enrolled at least once as a degree/certificate seeking student within the reporting period and their enrollment status at the end reporting period. The three statuses (completed, withdrawn, and still enrolled) need to add up to the total number of students enrolled.

Enrollment status for all degree/certificate-seeking students for the current reporting period

a) Complete the following table for the applicable reporting period

	Number of degree/certificate seeking students	Number of degree/certificate seeking students who completed a program at your institution during the reporting period	Number of degree/certificate seeking students who did not complete during the reporting period but were still enrolled at your institution (i.e., last enrollment record at the end of the reporting period is not a withdraw record)	degree/certificate seeking students who did not complete and withdrew from your institution (i.e., no completion record during the reporting period and the last enrollment record at the end of the reporting period is a withdraw record)
Gender (IPEDS categories) WOMEN	Number 44,533	Number 10,448	Number 24,493	Number 9,592

Gender (IPEDS categories) MEN	Number 33,956	Number 7,252	Number 20,096	Number 6,608
Age (IPEDS categories) AGES 25 AND OLDER	Number 37,623	Number 9,150	Number 20,501	Number 7,972
Age (IPEDS categories) AGES 24 AND YOUNGER	Number 40,853	Number 8,550	Number 24,080	Number 8,223
Age (IPEDS categories) AGE NOT AVAILABLE IN ADMINISTRATIVE RECORDS (E.G., IPEDS, FAFSA, ETC.)	Number 13	Number 0	Number 8	Number 5

FTE Positions

Provide the number of full-time equivalent (FTE) positions as of the listed reporting dates by IPEDS categories. (The number of FTE positions includes all staff regardless of whether the position is funded by Federal, State, local, or other funds—including instructional and non-instructional staff and contractors—and equals the sum of the number of full-time positions plus the full-time equivalent of the number of part-time positions).

Instructional Staff

ca F	ccupational category that is comprised of staff who are either: 1) Primarily Instruction or 2) Instruction combined with research and/or public service. The intent of the Instructional Staff Full-time equivalent (FTE) positions as of November 1, 2023
1	,820
No	n-Instructional Staff
F	Full-time equivalent (FTE) positions as of November 1, 2023
2	2,514
ccr	reditor Approval
ccr	reditor Approval
	Preditor Approval Did your institution receive approval from your primary accreditor to offer distance education after the start of the national emergency?
12)	Did your institution receive approval from your primary accreditor to offer distance education after the start of the national
12)	Did your institution receive approval from your primary accreditor to offer distance education after the start of the national emergency? Did your institution receive temporary approval from your
12)	Did your institution receive approval from your primary accreditor to offer distance education after the start of the national emergency? Did your institution receive temporary approval from your primary accreditor to offer distance education? No Did your institution receive permanent approval from your

d) Are you accredited by an agency that does not have distance education within its scope of recognition and therefore relied on COVID-19 flexibilities to offer distance education?

Yes No

Site Resources

- About the Data
- **②** Grantee Help
- ♣ Data Download
- API Documentation
- Glossary
- **ESF** Contacts
- About the Data② Grantee Help▲ Data Download■ API Documentation■ Glossary
- **ESF** Contacts



www.covid-relief-data.ed.gov An official website of the Department of Education

Website Policies

Looking for U.S. government information and services? **Visit USA.gov** Looking for U.S. government information and services? **Visit USA.gov**

U.S. Department of Education

Contact Us
1-800-USA-LEARN

U.S. Department of Education

Contact Us 1-800-USA-LEARN